State of the Oil & Gas Industry

Opportunities/Challenges Facing Kansas Oil & Gas Industry
Edward Cross, President & COO
Kansas Independent Oil & Gas Association



WSU Center for Economic Development & Business Research Salina Economic Outlook Conference

Salina Country Club Salina, Kansas October 14, 2021

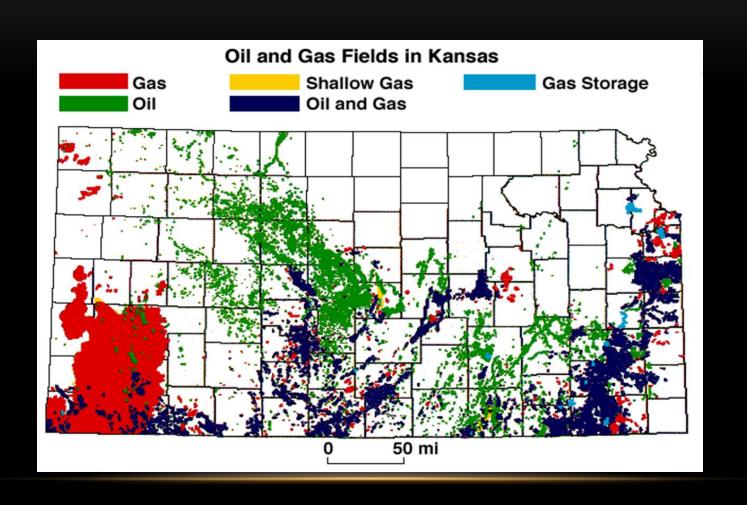
Who Are Independents?

- Small Businesses
- Drill & Produce Crude Oil and Natural Gas
- Not Integrated
 - Sell Crude Oil and Natural Gas to Purchasers
 - Do Not Generate End-Products





Kansas Oil & Natural Gas Production



Kansas Oil & Natural Gas Dynamics

- Average Daily Oil Well Production = 2 BOPD
 - 44% of Kansas Crude Oil Production From Marginal Wells
 - 45% of Total Kansas Oil Wells are Classified as Marginal Wells
- Average Daily Natural Gas Well Production = 27 McF/day
 - 67% of Kansas Natural Gas Production from Marginal Wells
 - 55% of Kansas Natural Gas Wells are Classified as Marginal Wells
- Supports 118,000 Kansas Jobs and \$3 Billion in Family Income



Crude Oil Market Dynamics 2020

Demand destruction

- Pandemic destroyed about 30% of global crude oil demand
- Concurrent crude oil supply shock
 - Russia's refusal to hyphenate itself with OPEC production cuts in March 2020
 - Russia sought to exploit the situation to harm U.S. producers and gain market share
 - Unwilling to lose market share, Saudi Arabia raised production nearly 27% in April 2020

Production cuts

- April 2020, OPEC+ agreed to cut production (about 10 million b/d)
- U.S. production fell by 1.7 million b/d
- Production cuts were extended in June 2020
- In December 2020, Saudi Arabia unilaterally cut production by 1 million b/d

Impact Of COVID-19 & Supply Shock On Kansas Oil Industry

- Destroyed 30% of global crude oil demand
- Cut Capex by 60%
- Shut-in nearly 5,000 wells
- Industry Lost \$180 Million in Oil & Gas Output

- Furlough and Layoffs
 - 25% of workforce
 - Wages reduced by 20% and more
 - Loss of \$341 million in Family Income

Over \$360 million in lost gross state product (GSP)

Crude Oil & Natural Gas Market Dynamics 2021-2022

Production Cuts Tapered

- OPEC+ reduced production cuts to about 5.8 million b/d in first half of 2021
- OPEC+ to phase out production cuts entirely by September 2022

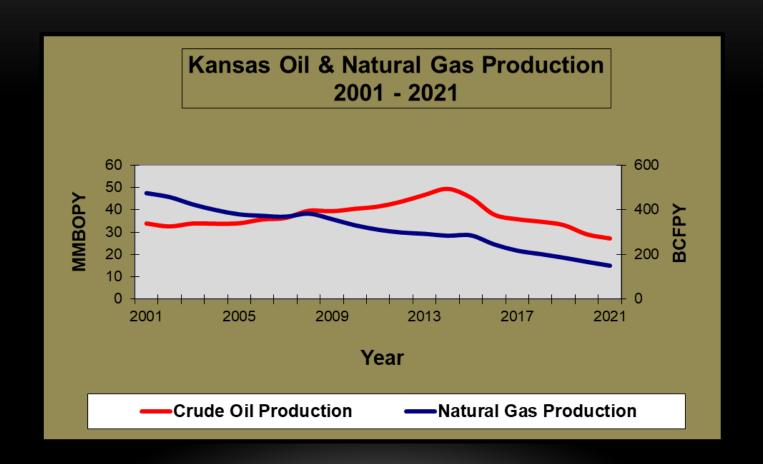
World Oil Demand Forecast

- Crude oil demand projected to increase by 6.6% in 2021
- As vaccination rates rise, economic activity projected to return to pre-COVID levels in 2022.
- Oil demand recovery is expected to be realized in first half of 2022

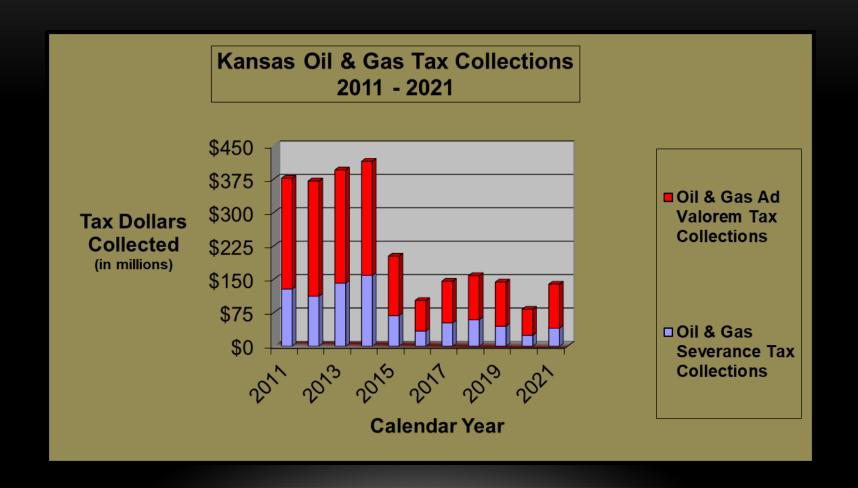
Natural Gas

- Slow rebound in production following tropical storm Nicholas and hurricane Ida
- Globally tight supplies
- Bad energy policy
- Natural gas prices hovering near 7-year high
- 50% of US homes heated by natural gas 38% of natural gas consumption goes to electricity

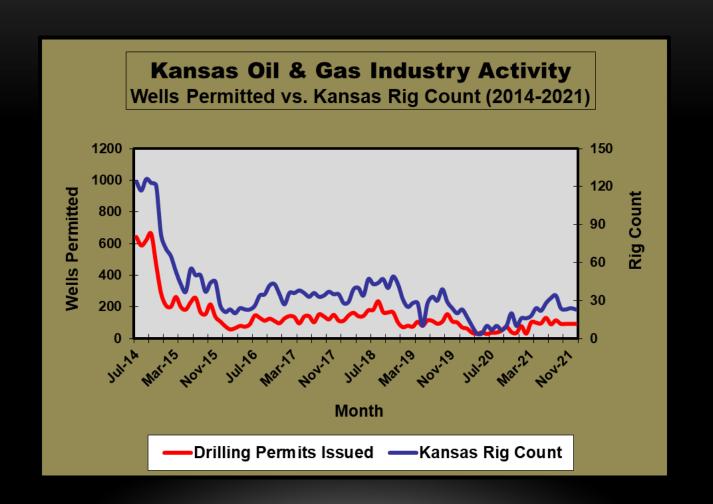
Kansas Oil & Natural Gas Production



Kansas Oil & Natural Gas Tax Collections



Kansas Oil & Natural Gas Industry Activity



What Are Companies Doing?

- Supply Chain Optimization
- Operational Improvements
- Reduce and Refocus Capex
- Acquisition/Divestiture
- Talent Acquisitions


Energy Outlook For 2022

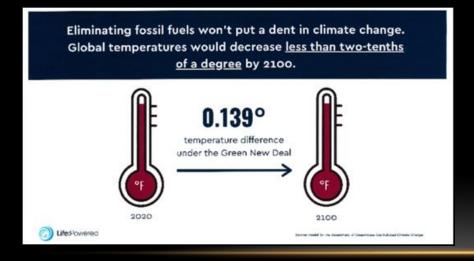


Key Challenges And Opportunities For Kansas Oil & Gas Industry



















What KIOGA Is Doing

Resources, Webinars, & Information







Engage state and federal policymakers







Form Strategic Coalitions





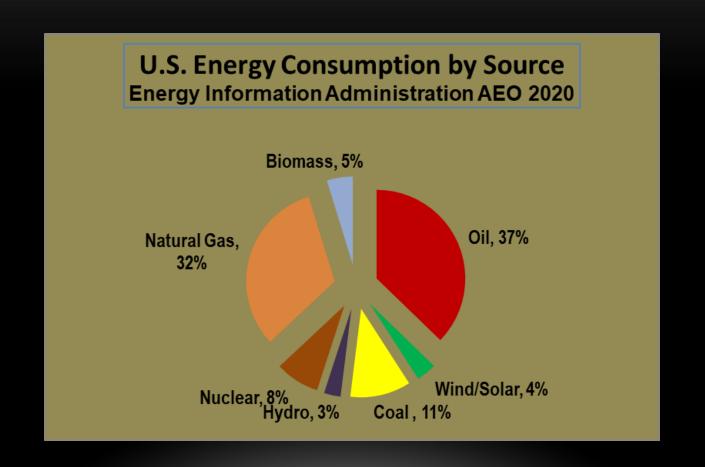




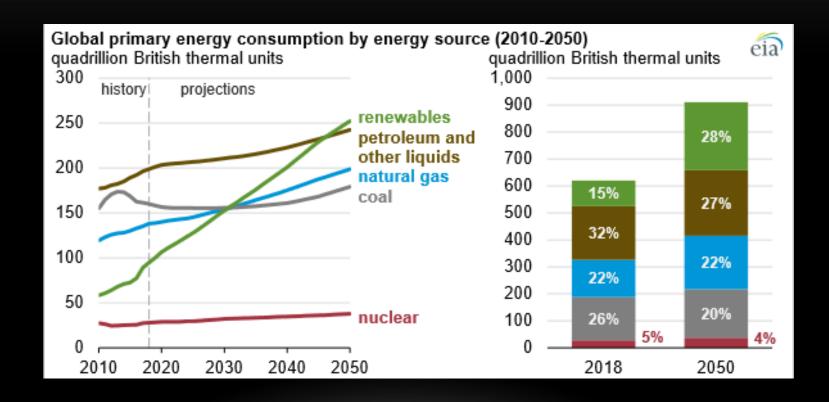


- State and National Groups
- Technology ~ Workforce ~
 Legislative ~ Regulatory solutions
- Make U.S. Energy Independent
 - Create Jobs and Expand Opportunities
- Fewer & Smarter Regulations
 - Make Rules More Efficient and Effective

What Powers The U.S. Today



What Will Power The World In The Future?



What Is The Mission Of The Kansas Oil & Gas Industry?



Empower People!

Improve Lives!

Inspire Success!

THANK YOU



www.kioga.org
Kansas Independent Oil & Gas Association
Edward Cross, President/COO