Thomas County Economy





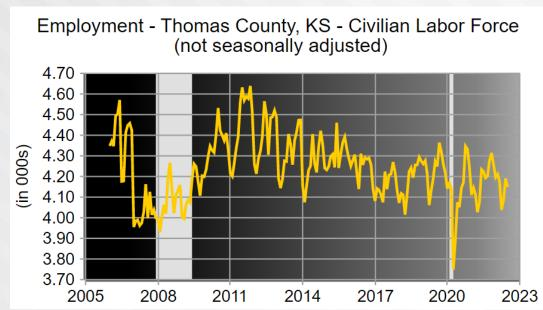
Annual Pay Growth

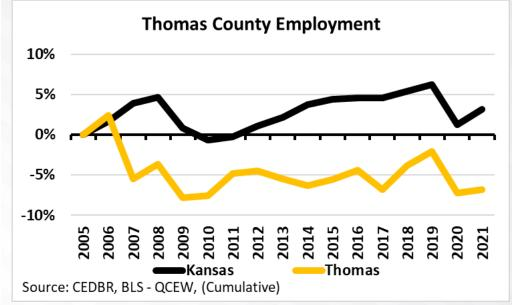
Annual Pay by Industry						
	Kansas			Thomas County		
Industry	2020	2021	Difference	2020	2021	Difference
Natural resources and mining	\$47,721	\$50,132	5.1%	\$43,836	\$50,385	14.9%
Construction	\$59,126	\$60,815	2.9%	\$52,051	\$53,794	3.3%
Manufacturing	\$62,958	\$64,603	2.6%	\$43,120	\$45,226	4.9%
Trade, transportation, and utilities	\$46,012	\$47,912	4.1%	\$40,603	\$42,829	5.5%
Information	\$73,749	\$81,217	10.1%	\$54,085	\$58,707	8.5%
Financial activities	\$75,889	\$81,985	8.0%	\$62,339	\$64,003	2.7%
Professional and business services	\$69,538	\$71,479	2.8%	\$48,663	\$47,139	-3.1%
Education and health services	\$48,486	\$50,954	5.1%	\$47,197	\$49,619	5.1%
Leisure and hospitality	\$18,088	\$19,987	10.5%	\$14,947	\$17,088	14.3%
Other services	\$38,965	\$41,079	5.4%	\$44,382	\$44,964	1.3%
Total	\$51,490	\$53,422	3.8%	\$39,532	\$41,717	5.5%
Source: CEDBR, BLS - QCEW						





Employment Growth





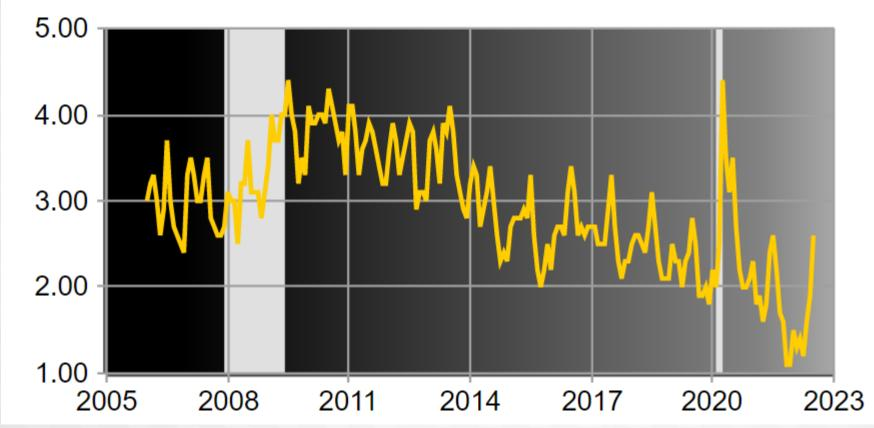
Employment by Industry						
	Kansas			Thomas County		
Industry	2020	2021	Difference	2020	2021	Difference
Natural resources and mining	18,607	18,619	0.1%	318	306	-3.8%
Construction	63,118	63,945	1.3%	209	205	-1.9%
Manufacturing	158,784	160,731	1.2%	90	90	0.0%
Trade, transportation, and utilities	255,575	262,905	2.9%	1,091	1,088	-0.3%
Information	16,734	16,912	1.1%	49	43	-12.2%
Financial activities	73,310	73,221	-0.1%	144	152	5.6%
Professional and business services	168,813	171,560	1.6%	145	162	11.7%
Education and health services	194,569	194,264	-0.2%	619	630	1.8%
Leisure and hospitality	110,526	120,309	8.9%	414	398	-3.9%
Other services	31,183	32,361	3.8%	91	93	2.2%
Total	1,328,640	1,353,532	1.9%	3,900	3,918	0.5%
Source: CEDBR, BLS - QCEW						





Unemployment Rate

Unemployment Rate - Thomas County, KS - Civilian Labor Force (not seasonally adjusted)







Source: CEDBR, BLS - LAUS

County Current Index

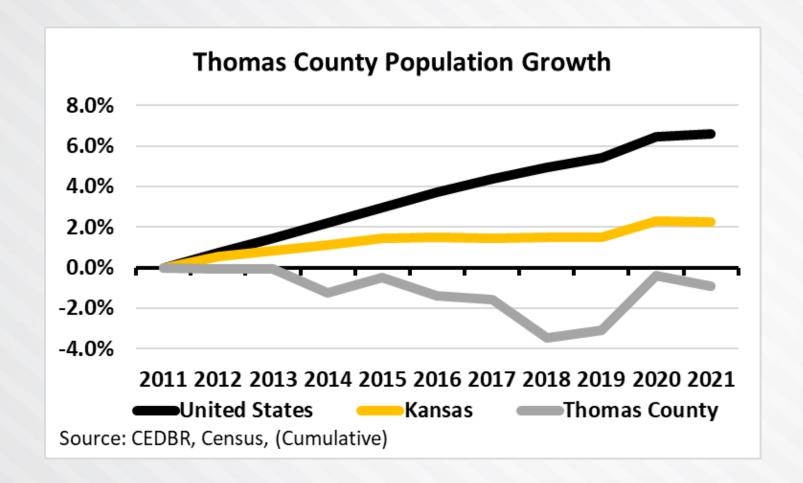
Thomas County	2015	2016	2017	2018	2019	2020	2021
Current Index	121.66	123.04	123.63	123.57	125.25	126.24	128.02

Index includes wages, employment, and unemployment rate





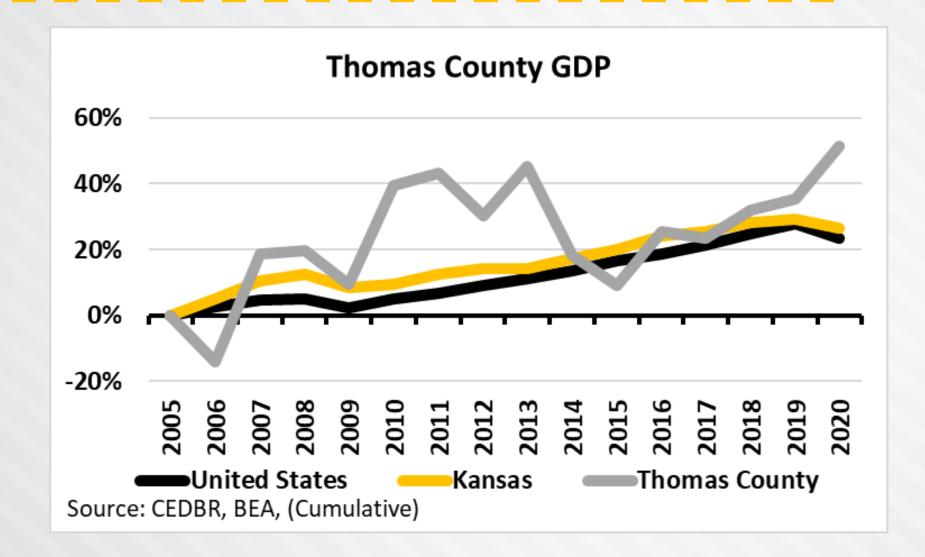
Population Growth







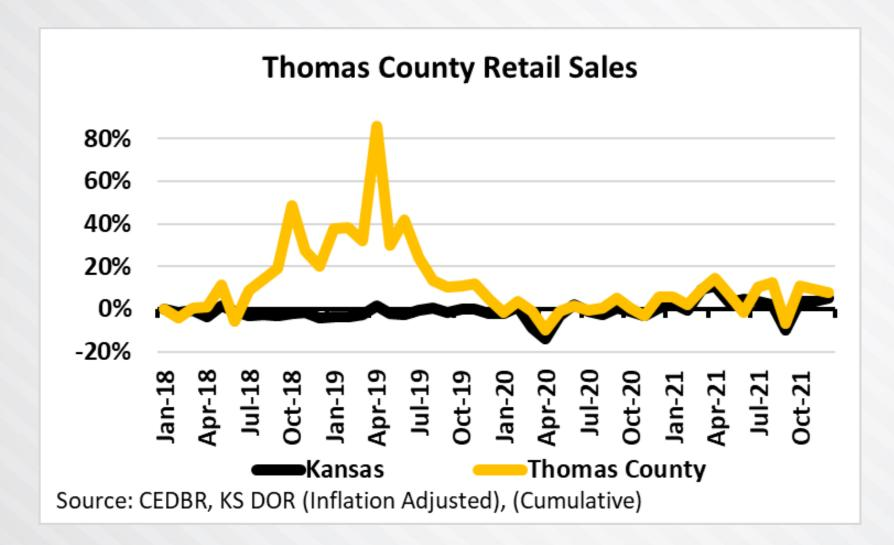
GDP Growth







Seasonally Adjusted Retail Sales

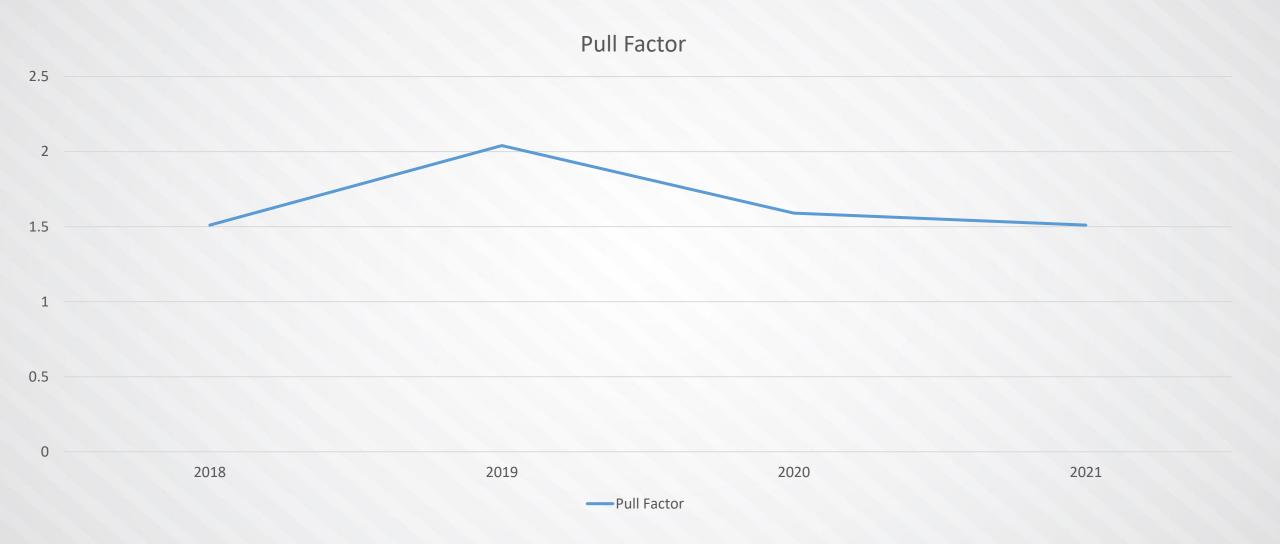




insu

Source: CEDBR, KS Dept. of Revenue

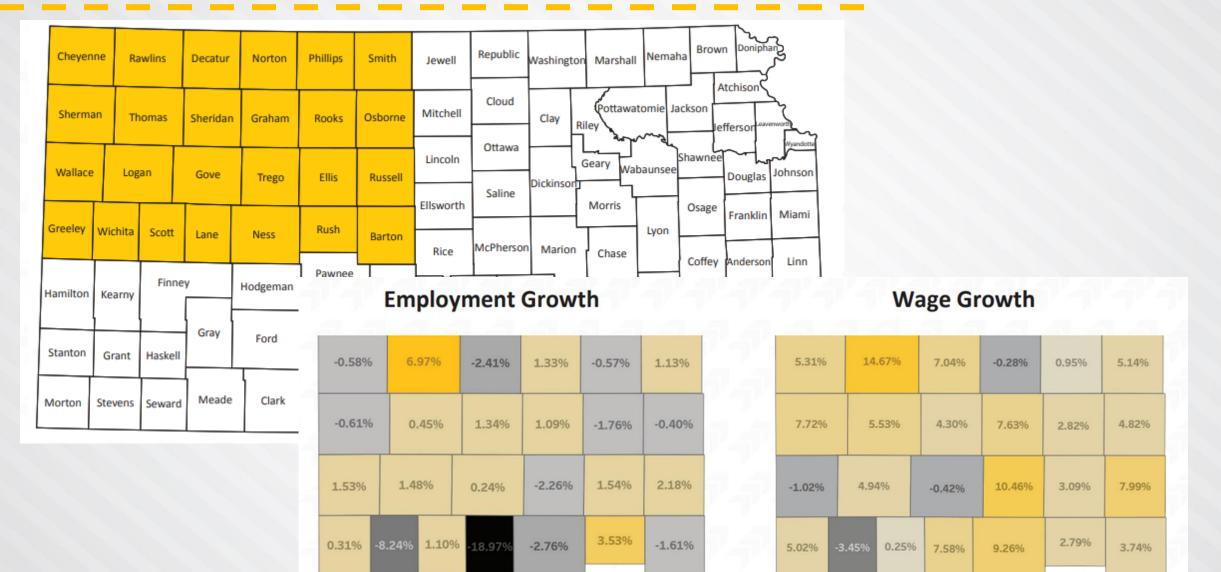
Thomas County Pull Factor







Regional Indicators – Northwest







Regional Indicators – Northwest

Employment by Industry Leisure and hospitality Trade, transportation, and utilities Financial 12,619 4,737 activities services 2,599 2,829 Natural resources and mining 4,003 Construction **Education and health services** 2,016 8,171 Manufacturing 3,420 Other services 1,248

Source: CEDBR, BLS-QCEW

NORTHWEST REGION EMPLOYMENT GROWTH RANKING				
Region Rank	County	State Rank		
1	Rawlins	3		
2	Rush	9		
3	Russell	27		
4	Ellis	41		
5	Wallace	42		
6	Logan	44		
7	Sheridan	48		
8	Norton	49		
9	Smith	52		
10	Scott	53		
11	Graham	54		
12	Thomas	58		
13	Greeley	61		
14	Gove	63		
15	Osborne	72		
16	Phillips	73		
17	Cheyenne	74		
18	Sherman	76		
19	Barton	89		
20	Rooks	90		
21	Trego	91		
22	Decatur	92		
23	Ness	94		
24	Wichita	102		
25	Lane	103		

INDEX RANKING					
Region Rank	County	State Rank			
1	Rawlins	2			
2	Russell	4			
3	Trego	10			
4	Greeley	15			
5	Smith	16			
6	Logan	18			
7	Graham	25			
8	Sherman	26			
9	Thomas	28			
10	Cheyenne	33			
11	Wallace	42			
12	Ness	43			
13	Decatur	49			
14	Osborne	50			
15	Ellis	59			
16	Sheridan	60			
17	Rush	61			
18	Lane	85			
19	Barton	87			
20	Scott	89			
21	Phillips	90			
22	Rooks	91			
23	Norton	92			
24	Gove	95			
25	Wichita	102			

NORTHWEST REGION WAGE						
GROWTH RANKING						
Region Rank	County	State Rank				
1	Rawlins	2				
2	Trego	3				
3	Ness	4				
4	Russell	7				
5	Sherman	8				
6	Graham	9				
7	Lane	10				
8	Decatur	12				
9	Thomas	25				
10	Cheyenne	30				
11	Smith	32				
12	Greeley	33				
13	Logan	36				
14	Osborne	38				
15	Sheridan	52				
16	Barton	58				
17	Ellis	70				
18	Rooks	75				
19	Rush	76				
20	Phillips	88				
21	Scott	91				
22	Norton	93				
23	Gove	94				
24	Wallace	96				
25	Wichita	100				





Continued Growth













